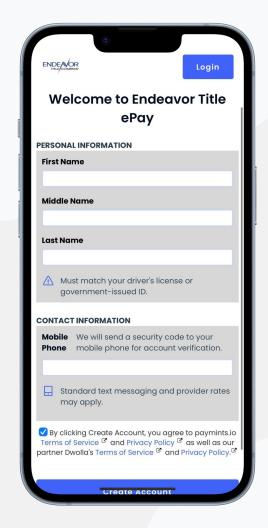



# Client Transfer Instructions

Learn More





Start by going to <u>endeavortitle.paymints.io</u>. Create an Account by inputting your first and last name and your mobile phone number. We will send you an authentication code via text.



#### ENDEAVOR TITLE COMPANY

### Welcome to Endeavor Title ePay

PERSONAL INFORMATION

First Name
Last Name

Image: A stress of the stress

#### CONTACT INFORMATION

Mobile Phone We will send a security code to your mobile phone for account verification.

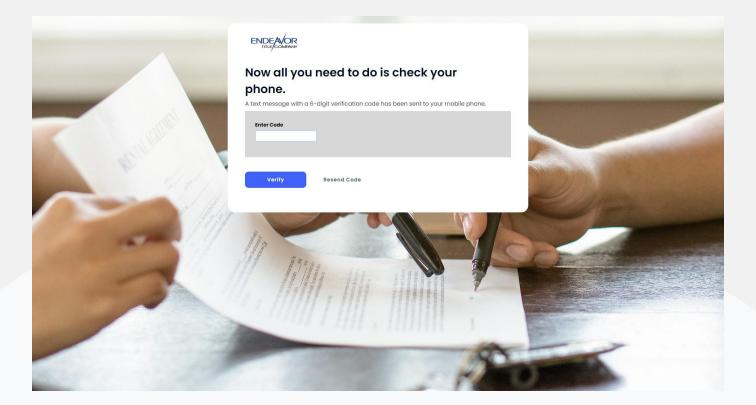
Standard text messaging and provider rates may apply.

By clicking Create Account, you agree to paymints to Terms of Service <sup>12</sup> and Privacy Policy <sup>12</sup> as well as our partner Dwolla's Terms of Service <sup>12</sup> and Privacy Policy.<sup>12</sup>


Create Account

Already registered? Click to log in

Enter the authentication code you should have received via text message.



Please input your personal information for bank compliance.



# 

State

## Your account has been verified, Lucas.

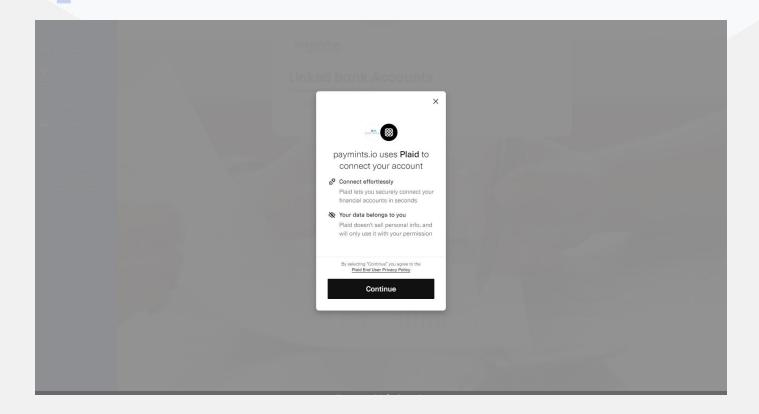
Last 4 Digits of Social Security Number

Now we need to verify your social security number and date of birth, and then we'll be ready to connect to your bank.

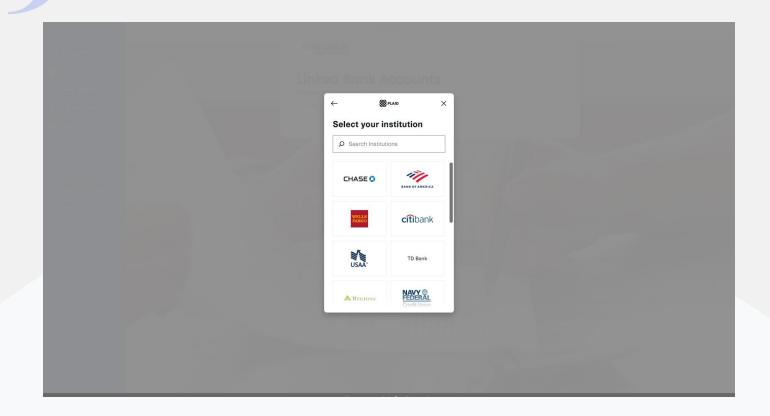
Social Security Number	۲	
Date of Birth		
mm/dd/yyyy		
Email Address		
Email Address		
Address Associated with Bank Accoun	t	
Address 1		
Address 2		
City		



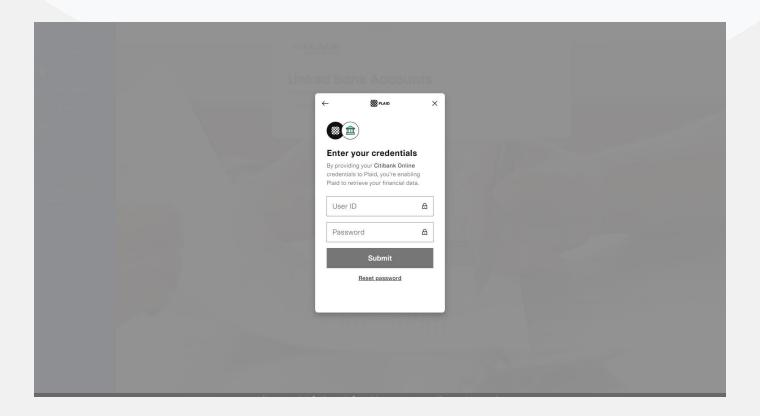
Next you will see the Plaid screen. Plaid is the most secure way to connect your bank account electronically. We do not share or store any banking credentials. Please click continue.



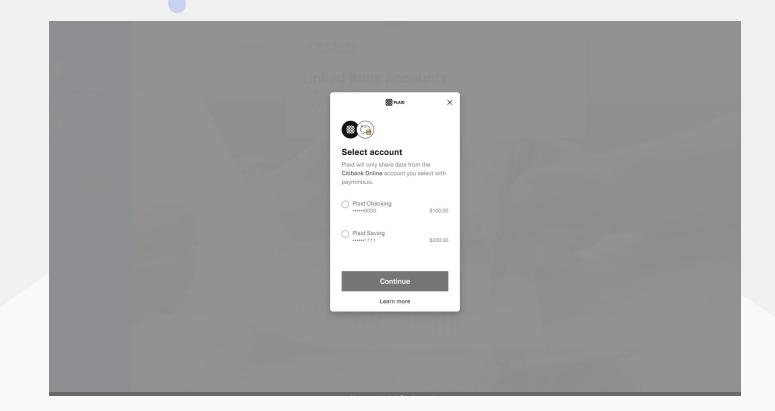
Plaid allows us to connect to over 16,000 financial institutions. What you will first see are the most banks used on our platform. If you do not see your bank click in the search bar and type in the name of your bank. Select your financial institution.



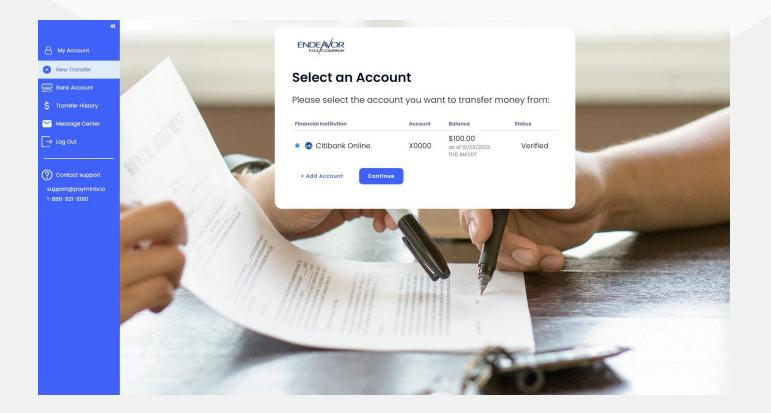
After you have selected your financial institution, log in to your bank using your online banking credentials. This will allow you to view all of your accounts which are eligible to make a transfer on our platform.



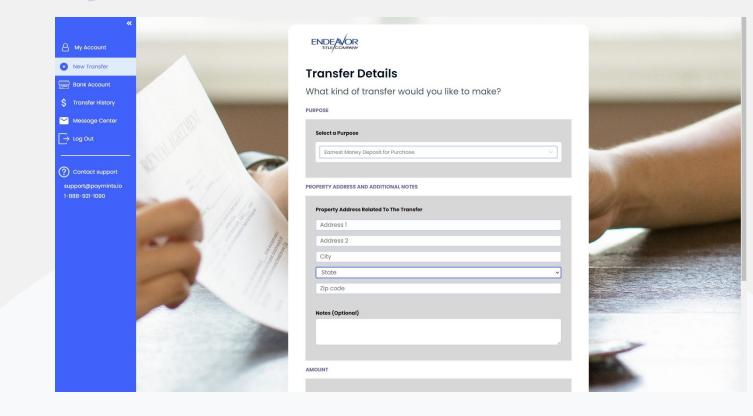
Please select the account that you would like to use to make the transfer.



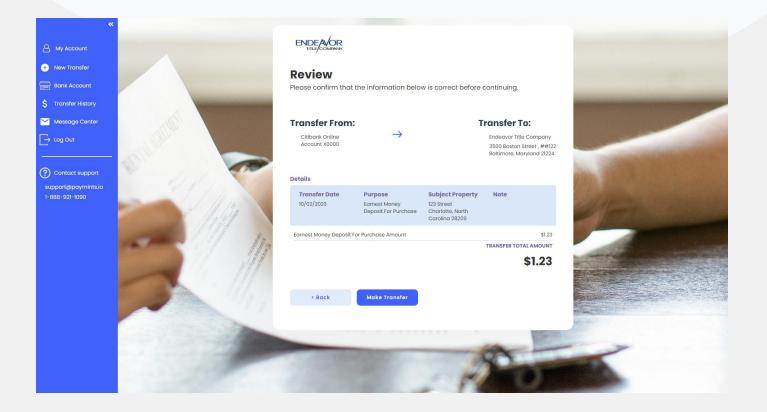
Once your account has been selected please click "Continue".



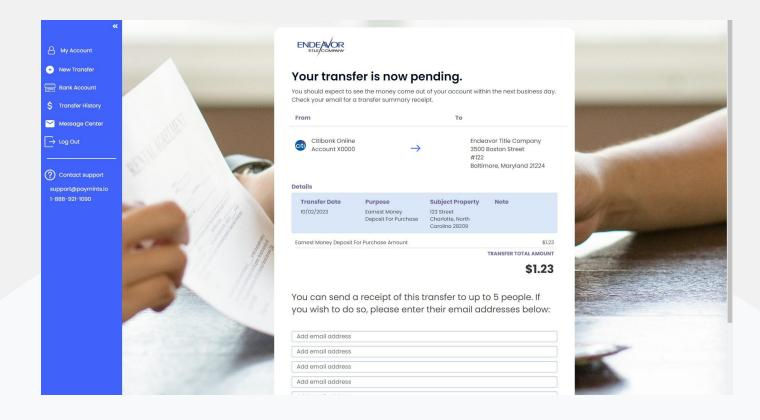
Please fill out the transfer details page. If you would like to add any notes about your transfer you can add that in the optional notes section.



Review your transfer details and if all of the information is correct please click "Make Transfer".



Once you have clicked "Make Transfer" both you and Endeavor Title Company will receive email notifications that the transfer has been initiated. You will also receive an email notification when the transfer arrives in Endeavor Title Company's account. You can also add additional email recipients if you would like to send the transfer details to anyone else involved in the closing.



# **Contact Us**

If you experience any issues, please contact support@paymints.io

Enjoyed your transfer experience? Please let us know & tell a friend!

